# Cylindrical

# **Fusible Shunt Trip Switch**

Cylindrical Fuse-Links

**ENGINEERED SOLUTIONS** 

**EMERGENCY SAFETY EQUIPMENT** 



Mersen's fusible shunt trip switch is a UL Listed industrial control panel offering remote load-break disconnection capability to emergency circuits. An array of available options allows for maximum functionality to be built into a single compact panel. Panels built for elevator applications feature control transformers (fusing both primary and secondary sides), a fire safety interface relay with a fire alarm voltage monitoring relay, and mechanically interlocked auxiliary contacts. Use of Mersen's Amp-Trap 2000® AJT Class J fuses permits easy selective coordination, while providing the panel and its components with superior current limitation and the ability to withstand high fault conditions. AJT fuses provide added system reliability since no maintenance or periodic testing is required as with other electromechanical overcurrent devices.

© 2018 Mersen, All rights reserved. Mersen reserves the right to change, update,

or correct, without notice, any information contained in this datasheet.

#### APPLICATIONS:

- Elevator controls
- Building emergency systems
- Data processing rooms

## RATINGS:

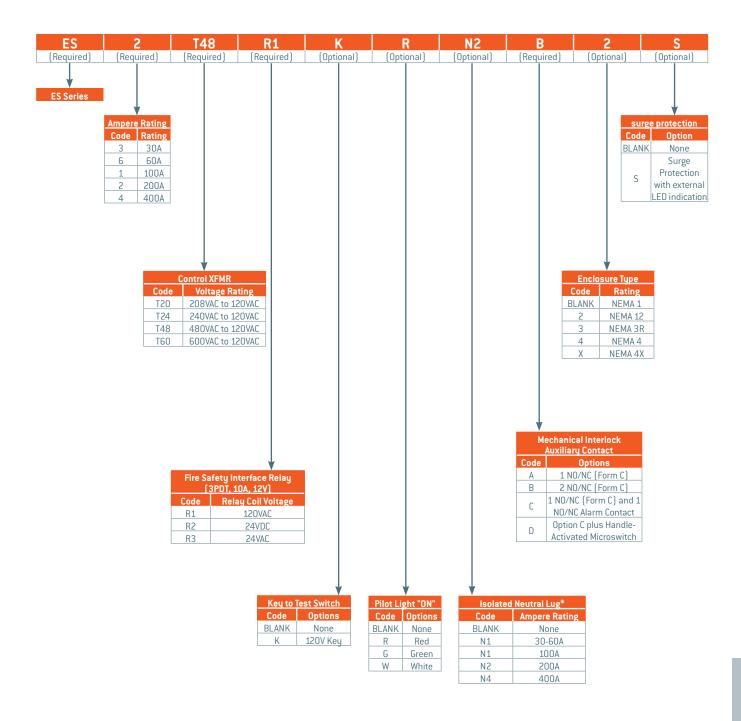
- Volts: 208VAC, 240VAC, 480VAC, 600VAC. DC ratings available; consult factory.
- **Amps:** 30A, 60A, 100A, 200A, 400A
- SCCR: Varies depending on system voltage and ampere rating. See table on following page.

#### APPROVALS:

 cUL 508A Listed Industrial Control Panel, File E233863



#### ES SERIES - FUSIBLE SHUNT TRIP DISCONNECT SWITCH



Fire Alarm Voltage Monitoring Relay included in all Mersen offerings. No additional part suffixes required. (Competitor Options F1 and F3)

\*Neutral lug rating should be greater than or equal to the switch ampere rating. For 200% lug over sizing, select next higher rating. N4 is suitable for 200% over sizing at 400A.

#### Highlights

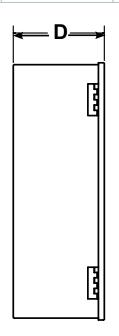
- Shunt trip switch allows for tripping of the main line power via remote signal
- Fused switch provides high current-limitation and short circuit withstand

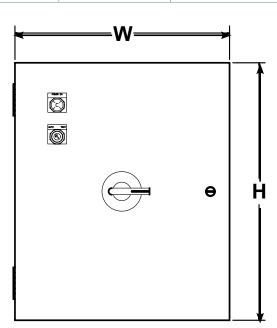
Padlockable handle – allows panel to be locked with switch in the off position ensuring load side power isolation during servicing

### **Optional Features**

- Primary Voltage (208, 240, 480 or 600 VAC)
- Fire safety relay for control interface (3PDT Relay, choice of Coil Voltage: 120 VAC, 24 VDC or 24VAC)
- Oil-tight key switch to test 2 position selector switch
- Oil-tight power enabled indicator light (choice of colors: red, green or white)
- Isolated neutral lug 100%. Oversized 200% for excessive Non-Linear loads
- Auxiliary and alarm contacts are both Form C contacts. The auxiliary contacts change state when the switch is in the on position. Alarm contacts change state when the switch is in the tripped position. The alarm contact is located in place of the second auxiliary contact
- NEMA 12, 3R, 4 or 4X enclosure available
- DC Shunt Trip Switch Version Available Consult Factory

Dimensions and Optional Neutral Lug Sizes						
Ampere Rating (A)	30	60	100	200	400	
Voltage	HxWxD	HxWxD	HxWxD	HxWxD	HxWxD	
208 VAC 3 (I)	24 x 20 x 8	24 x 20 x 8	24 x 20 x 8	30 x 24 x 8	36 x 30 x 8	
240 VAC 3 (I)	24 x 20 x 8	24 x 20 x 8	24 x 20 x 8	30 x 24 x 8	36 x 30 x 8	
480 VAC 3 (I)	24 x 20 x 8	24 x 20 x 8	24 x 20 x 8	30 x 24 x 8	36 x 30 x 8	
600 VAC 3 (I)	24 x 20 x 8	24 x 20 x 8	24 x 20 x 8	30 x 24 x 8	36 x 30 x 8	
Neutral Lug Size	2/0 - #14	2/0 - #14	2/0 - #14	350 - #6	2 x 500 - #4	





Short-Circuit Current Ratings (BASED ON UL489 STANDARDS)						
AMP	RMS SYMMETRICAL AMPERES (kA)					
	UL A.I.R.					
	VOLTS (AC)					
	240	480	600			
30	65	25	18			
60	65	25	18			
100	65	25	18			
200	65	35	22			
400	65	35	25			