## **Top View**

## Configuration



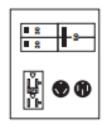
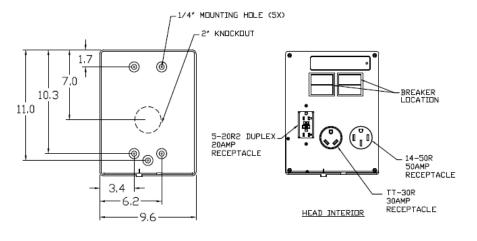
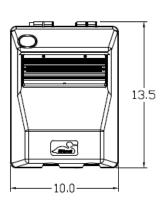
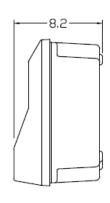


Fig. A VKKJHAAT, VPKJHAAT, VOKJHAAT BR32U, BR54U, 5-20R2GFCI



WIRE RANGE TABLE :





## NOTES: ALL DIMENSIONS ARE IN INCHES

## Receptacles Circuit Protection Size BR32U THQL2150

Wire Range Size	BR32U
_	BR54U
<u>.E :</u>	5-20R2GFCI

BR54U	THQL1120, THQL1130
5-20R2GFCI	

MIDWEST PARKMATE 100A HEAD ONLY 50/30/20 OUTLINE DRAWING 120/240V

CAT NO	DWG DATE	REV#
VKKJHAAT	10/10/2017	01

CONNECTOR	COPPER		ALUMINUM	
CUNNECTUR	SOLID	STRAND	SOLID	STRAND
LINE (LOAD CENTER)		14-1/0		14-1/0
NEUTRAL (LDAD CENTER)	14-8	14-1/0	12-10	12-1/0
EQUIP, GRND,	12-2	12-2	12-2	12-2